
A Special Wetland Eversource Energy's Atlantic White Cedar Mitigation Project -The 1st Year

BSC Group, Inc.

Melissa Kaplan, PWS Licensing and Permitting Team Lead **Tom Groves Senior Botanist**









THE PROJECT: Eastern Connecticut Reliability Zone 5 400/500 Lines Rebuild

- Eastern Connecticut (ECT) Solutions
 Study Conducted by ISO-NE (June 2020)
- Engineering evaluation determined that structures were degraded due to rot, cracks, woodpecker holes, and corroded hardware
- Project consists of:
 - Wood H-frame 400 Line structures replaced with steel monopole structures in a new alignment
 - ▶ 500 Line structures removed
 - Upgraded and converted to a 115 kV operation

Overview of the 400/500 Lines Rebuild Project

- Replacing existing wood structures with weathering steel monopoles
- Upgrade the conductor (wire) and replace shield wire with OPGW
- Replace all attachment hardware, insulators, grounding, counterpoise
- Improve or construct access roads and work pads
- Remove or trim trees and vegetation to accommodate the work or to meet the required clearances



Project Purpose

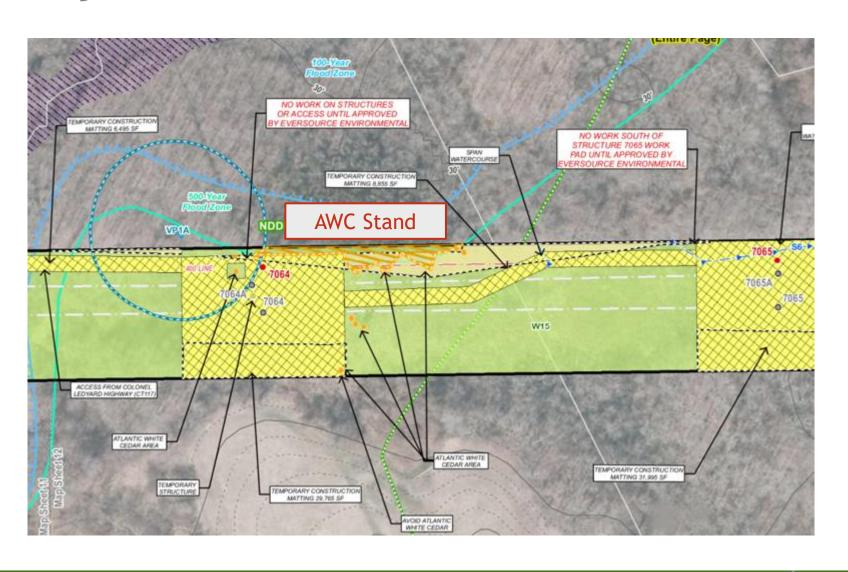
- Upgrade the line from 69 kV to 115 kV
- Improvements to system reliability replacing old and degraded infrastructure and address high and low voltage areas
- ▶ Place the line in a new alignment
- Accommodate for future growth

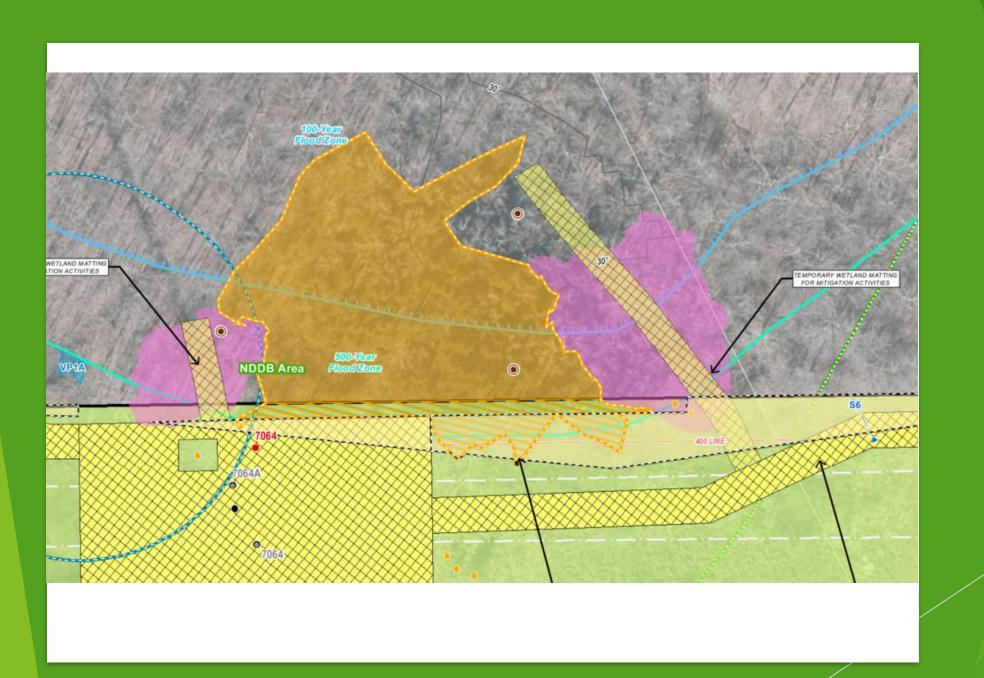


The Special Wetland

- Atlantic white cedar (*Chamaecyparis* thyoides) were identified within and adjacent to the 400/500 lines Right-of-Way (ROW)
- CT DEEP classifies Atlantic White Cedar Swamps as "Special Wetlands"
- Woody, evergreen native to the eastern United States
- Cypress family
- Round branchlets bearing the leaves and bluish-green color
- Fruits are small and spherical

Project Overview Continued





Proposed Impacts to AWC

Tree clearing and selective vegetation removal/mowing required for:

access road installations and improvements

work pads and pull pad installation

conductor (wire) clearances

Non-compatible trees, those above 15 feet in height, need to be removed from under the proposed relocated transmission lines.

Trees adjacent to the transmission line also needed to be removed to prevent hazard trees from falling on the proposed lines in accordance with required electric safety codes.

As a result, 39 Atlantic White Cedars needed to be removed.





PERMITTING REQUIREMENTS

Permit List

CT DEEP NDDB Determination

CT DEEP Section 401 Individual Water Quality Certification

CT DEEP General Permit for Discharge of Stormwater and Dewatering Wastewaters from Construction Activities (SWPCP)

Connecticut Siting Council - Petition for Declaratory Ruling

US Army Corps of Engineers General Permits



The Atlantic White Cedar Mitigation Plan



Protective Measures and Best Management Practices

- A forester was onsite during tree work.
- No roots were removed and shrub understory remained in place.
- Clearances reduced from 35 feet to 25 feet.
- Temporary construction work pads were prioritized to minimize their presence to the extent practicable.
- Matting for access and work pads were reduced by approximately 1/3 in size as the retired Structures 7064 and 7064A were removed. Only the remaining pad needed to support the installation of new Structure 7064 and wire pulling was left in place.
- All matting was removed once the work was complete.
- Vegetation management activities were conducted only on temporary construction matting.

PROPOSED MITIGATION PLAN

Enhancement

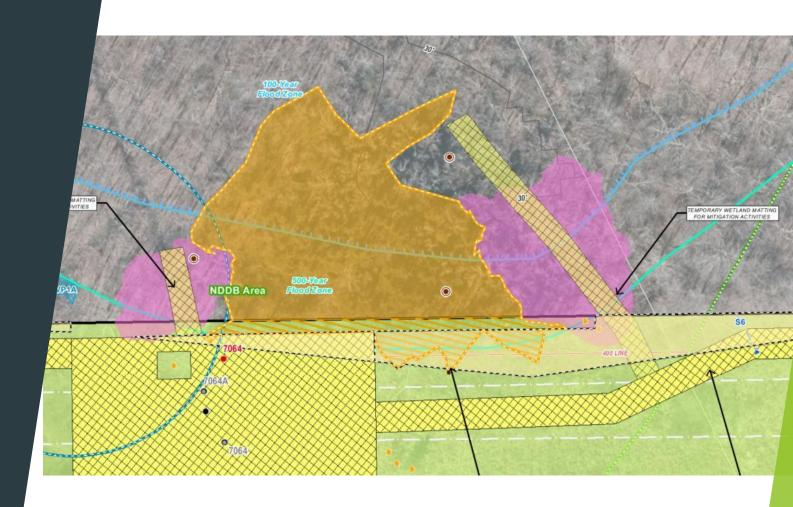
Stand Improvement/ Management Measures (Orange Shaded Area)

- A. Thinning of the existing AWC Stand: removal/felling of woody vegetation
- B. Girdling of the competing red maples within the existing stand

Creation

Expansion using natural and artificial regeneration (**Pink** Shaded Areas)

- A. Planting sapling cedars
- B. Deer browse protection installation
- c. Monitoring for 8-10 years





AWC plantings to occur in the early spring following non-commercial thinning activity.



Bare-root stock, tubelings, or potted individuals

Sourced from a nursery that provides local genotype

Grown within +/- one (1) USDA Plant Hardiness Zone

A minimum 50% of the seedlings planted seed-grown

No cultivars allowed.

The seedlings protected from deer browse and buck rubbing using 1 of the 2 approved fencing methods:

Alternative 1:

Installation of an 8 ft high polypropylene fencing around groups of the transplanted AWC.

Alternative 2:

Installation of Galvanized Welded-Wire 2-inch mesh sizes cages a minimum of 8 ft high and minimum of 4 ft in diameter around each individual transplanted AWC.









CT DEEP Section 401 Individual Water Quality Certification - Monitoring Requirements

Monitor the AWC at least 1x a year at the end of the growing season for 5 years to:

- a. Assess and document the health and growth of both natural and transplanted AWC regeneration.
- b. Hand-pull or cut invasive and non-native plant species as well as any other species that pose risk to the growth of the plantings.
- c. Document any potential further management efforts recommended for the site.
- d. Prepare and submit an annual report to CT DEEP by Nov 15th for 5 years.

Protective fencing removal cannot be removed until BOTH of the following conditions have been met:

- a. Planted AWC have reached 10 feet in height
- Qualified expert determines the trees can survive buck rubbing and deer browse and approved by CT DEEP.

AWC MITIGATION PLAN IMPLEMENTATION STEP 1: ENHANCEMENT

Hardwood tree felling and girdling conducted to promote the health of the existing stand.



AWC MITIGATION PLAN
IMPLEMENTATION
STEP 2: CREATION


Tree removal conducted to enhance the saplings' chances of survival by decreasing competition and promoting natural regeneration.

Areas with microtopography (i.e. tussocks) were flagged for appropriate planting locations.











Protective Fencing Installation

AWC MITIGATION PLAN IMPLEMENTATION STEP 2: CREATION

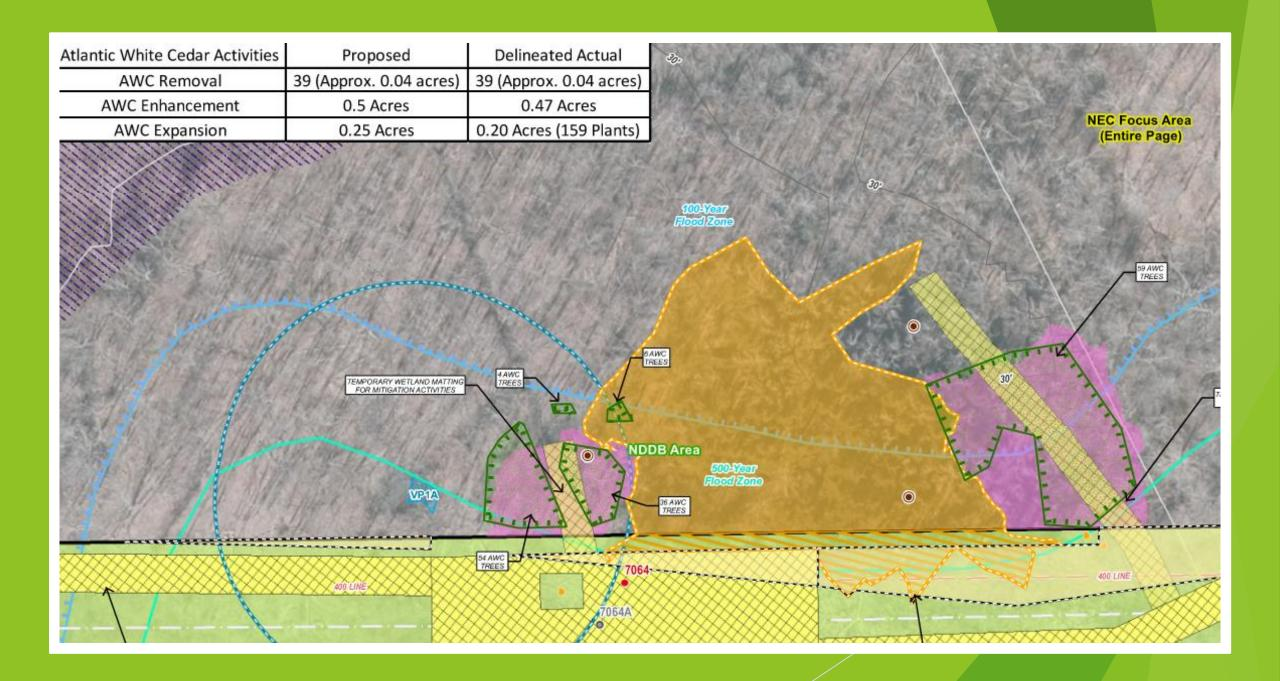












Next Step: Annual Monitoring



5 monitoring events

AWC Monitoring Dates

June 15, 2023 July 13, 2023 August 31, 2023 September 23, 2023 October 19, 2023

- Data Collection
 - Height
 - Health
 - Phenology
 - Vegetative Competition
- When possible weedy or invasive species were hand-pulled


Annual Monitoring Data



- The height/growth of the AWC saplings was determined with a tape measure (to the nearest half-inch).
- Phenology was recorded based on visual observation of fruits or lack thereof.
- Overall comprehensive health:
 - 3 a sapling with 75% or more green foliage
 - 2 a sapling with less than 50% yellowing foliage
 - 1 a sapling with more than 50% yellowing foliage
 - 0 a sapling with brown foliage or nonsurviving sapling
- Vegetative competition was estimated visually and reviewed based on the number of sides and overall coverage of the area experiencing competition by woody vegetation.



June 2023



September 2023



Competition from Invasive Plants and Native Woody Vegetation

ADAPTIVE MANAGEMENT

Competing vegetation management

Manual cutting of easily accessible woody competitors

Wetland-approved herbicide application (with landowner approval)

Invasive Plants





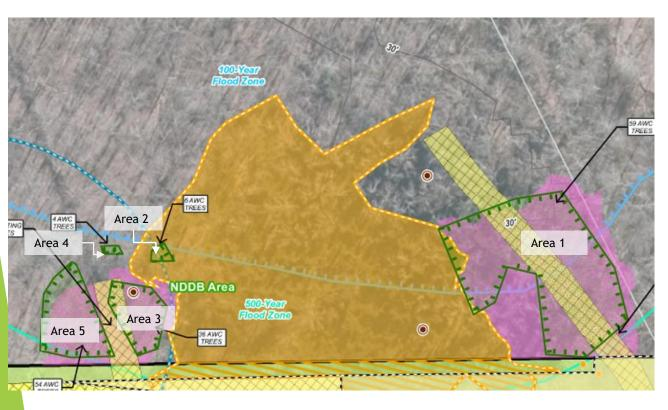
Post Management



November 2023



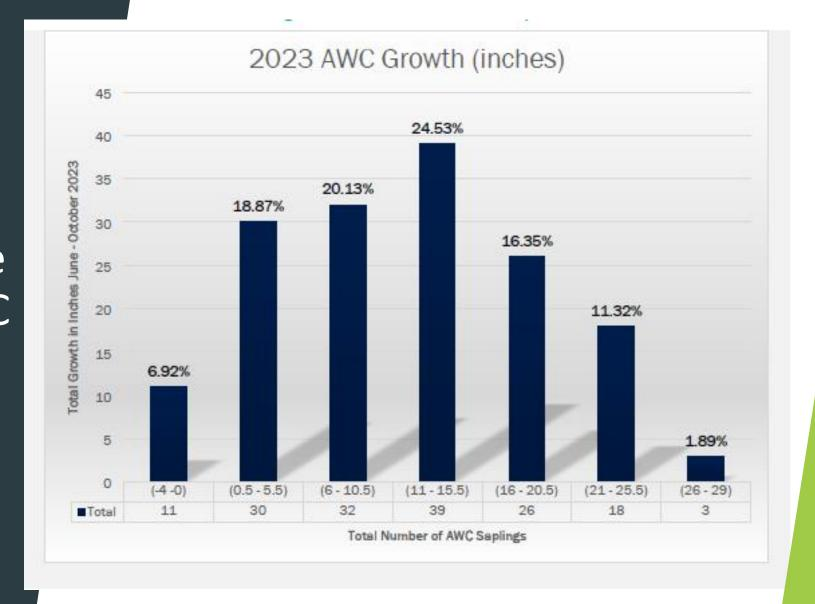
THE DATA

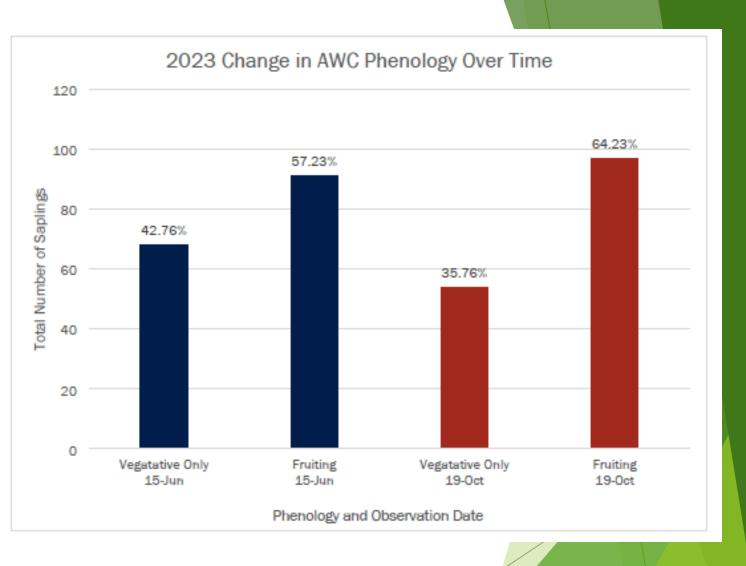


- After the 1st growing season,
 151 planted saplings survived
- Growth of these plants was documented
- Area 1 (northernmost unit) had the best observed growth rate.
- Areas 3 and 5 Show a slower annual average growth rate.
- Natural regeneration was observed outside of the fenced areas. Likely due to the opening of the canopy and clearing of larger trees.

GROWTH:

During the 2023 growing season, the majority of the AWC saplings grew. The annual growth ranged from 0.5 to 29 inches





PHENOLOGY:

Out of the 151 Surviving Plants:

64% of the individual AWC plants were observed in fruit (in October 2023).

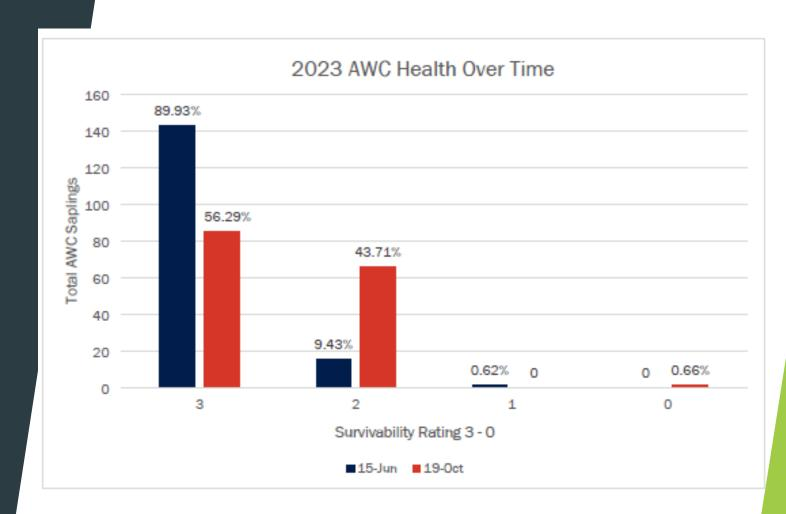
34% of the plants were not observed in fruit or with very little fruit.

COMPREHENSIVE HEALTH:

June - 89.93% of the AWC saplings were categorized with a "3" survivability rating.

October - Survivability in the "2" category increased from 9.43% to 43.71%.

Only 1 sapling did not survive.







Moving Forward

- Proposing to gather additional data for the second-year monitoring event, including assessing general vegetation in and around the fenced AWC enclosures.
- Natural Regeneration Observed but monitoring in future years is important.
- Examining potential diversity variations between the areas within the deer fencing and outside, utilizing diverse methods geared towards herbaceous surveying.
- Continuing management of competing woody vegetation

